

PROJECT CONCEPT NOTE

CARBON OFFSET UNIT (CoU) PROJECT

Title: 1.6 MW Wind Power Project activity by Shabnam Petrofils Private Limited.

Version 2.0

Date 23/02/2022

First CoU Issuance Period: 01 year

Date: 01/01/2021 to 30/11/2021



Project Concept Note (PCN) CARBON OFFSET UNIT (CoU) PROJECT

BASIC INFORMATION		
Title of the project activity	1.6 MW Wind Power Project activity by Shabnam Petrofils Private Limited.	
Scale of the project activity	Small Scale	
Completion date of the PCN	23/02/2022	
Project participants	Creduce Technologies Private Limited (Representator) Shabnam Petrofils Pvt. Ltd. (Project Proponent)	
Host Party	India	
Applied methodologies and standardized baselines	Applied Baseline Methodology: AMS-I.D: "Grid connected renewable electricity generation", version 18 Standardized Methodology: Not Applicable.	
Sectoral scopes	01 Energy industries (Renewable/Non-Renewable Sources)	
Estimated amount of total GHG emission reductions	To be estimated during verification [An ex-ante estimate is 2,969 CoUs per year]	

SECTION A. Description of project activity

A.1. Purpose and general description of Carbon offset Unit (CoU) project activity >>

The proposed project tile under UCR is "1.6 MW Wind Power Project activity by Shabnam Petrofils Private Limited.", which is a Wind Power project located in Jamnagar district in the state of Gujarat (India). The project is an operational activity with continuous reduction of GHG, currently being applied under "Universe Carbon Registry" (UCR).

Purpose of the project activity:

The proposed project activity is promoted by Shabnam Petrofils Pvt. Ltd. (herein after called as project proponent PP), engaged in manufacturing of spun polyester and texturized yarn. The proposed project activity is installation and operation of 2 Wind Turbine Generators (WTGs) having individual capacity 800 kW (E-53) manufactured and supplied by Wind World (India) Limited (earlier Enercon (india) Ltd.) with aggregated installed capacity of 1.60 MW in Village-Nana Khabda, Gujarat state of India.

The project activity was commissioned on 25/07/2012 and the project activity aims to harness kinetic energy of wind (renewable source) to generate electricity. The net generated electricity from the project activity is being wheeled to manufacturing facility of PP at Surat, Gujarat for captive consumption through regional grid (under the unified Indian grid system) as per wheeling agreement signed between Gujarat Energy Transmission Corporation Limited (GETCO) and PP. In pre-project scenario the PP was importing the required electricity from the state utility i.e., GETCO (is a part of regional grid, earlier known as NEWNE grid) to meet its captive requirement of electrical energy.

The project activity is a greenfield activity with no power generation facility existing at the project site in the pre-project scenario. In the pre-project scenario equivalent amount of electricity that would be generated by the project activity and wheeled to manufacturing facility of PP through NEWNE grid, would have been imported from NEWNE grid, which is dominated by fossil fuel based thermal power plan.

Hence, project activity is displacing the estimated annual net electricity generation i.e., 3,299 MWh from the NEWNE grid, which otherwise would have been imported from the NEWNE grid. The project activity doesn't involve any GHG emission sources. The estimated annual average and the total CO2e emission reduction by the project activity over the fix crediting period of 10 years are expected to be 3,108 tCO2e and 31,080 tCO2e respectively.

The estimated annual average and the total CO₂e emission reduction by the project activity is expected to be 3,108 tCO₂e, whereas actual emission reduction achieved during the first CoU period shall be submitted as a part of first monitoring and verification.

Since the project activity will generate electricity through wind energy, a clean renewable energy source it will not cause any negative impact on the environment and thereby contributes to climate change mitigation efforts.

Project's Contribution to Sustainable Development

Indian economy is highly dependent on "Coal" as fuel to generate energy and for production processes. Thermal power plants are the major consumers of coal in India and yet the basic

electricity needs of a large section of population are not being met. This results in excessive demands for electricity and places immense stress on the environment.

Changing coal consumption patterns will require a multi-pronged strategy focusing on demand, reducing wastage of energy and the optimum use of renewable energy (RE) sources. This project is a greenfield activity where grid power is the baseline. The renewable power generation is gradually contributing to the share of clean & green power in the grid, however, grid emission factor is still on higher side which defines grid as distinct baseline.

The Government of India has stipulated following indicators for sustainable development in the interim approval guidelines for such projects which are contributing to GHG mitigations. The Ministry of Environment, Forests & Climate Change, has stipulated economic, social, environment and technological well-being as the four indicators of sustainable development. It has been envisaged that the project shall contribute to sustainable development using the following ways:

Social well-being: The project would help in generating direct and indirect employment benefits accruing out of ancillary units for manufacturing towers for erection of the Wind Turbine Generator (WTG) and for maintenance during operation of the project activity. It will lead to development of infrastructure around the project area in terms of improved road network etc. and will also directly contribute to the development of renewable infrastructure in the region.

Economic well-being: Being a renewable resource, using wind energy to generate electricity contributes to conservation precious natural resources. The project contributes to the economic sustainability through promotion of decentralization of economic power, leading to diversification of the national energy supply, which is dominated by conventional fuel based generating units. Locally, improvement in infrastructure will provide new opportunities for industries and economic activities to be setup in the area. Apart from getting better employment opportunities, the local people will get better prices for their land, thereby resulting in overall economic development.

<u>Technological well-being:</u> The project activity leads to the promotion of 0.8 MW WTGs into the region and will promote practice for small scale industries to reduce the dependence on carbon intensive grid supply to meet the captive requirement of electrical energy and also increasing energy availability and improving quality of power under the service area. Hence, the project leads to technological well-being.

Environmental well-being: The project utilizes wind energy for generating electricity which is a clean source of energy. The project activity will not generate any air pollution, water pollution or solid waste to the environment which otherwise would have been generated through fossil fuels. Also, it will contribute to reduction GHG emissions. Thus, the project causes no negative impact on the surrounding environment contributing to environmental well-being.

With regards to ESG credentials:

At present specific ESG credentials have not been evaluated, however, the project essentially contributes to various indicators which can be considered under ESG credentials. Some of the examples are as follows:

Under Environment:

Environmental criteria may include a company's energy use, waste, pollution, natural resource conservation, and treatment of animals etc. For the project proponent, energy use pattern is now based on renewable energy due to the project and it also contributes to GHG emission reduction and

conservation of depleting energy sources associated with the project baseline. Also, the criteria can be further evaluated on the basis of any environmental risks which the company might face and how those risks are being managed by the company. Here, as the power generation is based on wind power, the risk of environmental concerns associated with non-renewable power generation and risk related to increasing cost of power etc. are now mitigated. Hence, project contributes to ESG credentials.

Under Social:

Social criteria reflect on the company's business relationships, qualitative employment, working conditions with regard to its employees' health and safety, interests of other stakeholders' etc. With respect to this project, the Project Proponent has robust policies in place to ensure equitable employment, health & safety measures, local jobs creation etc. Also, the organizational CSR activities directly support local stakeholders to ensure social sustainability. Thus, the project contributes to ESG credentials.

Under Governance:

Governance criteria relates to overall operational practices and accounting procedure of the organization. With respect to this project, the Project Proponent practices a good governance practice with transparency, accountability and adherence to local and national rules & regulations etc. This can be further referred from the company's annual report. Also, the project activity is a wind power project owned and managed by the proponent for which all required NOCs and approvals are received. The electricity generated from the project can be accurately monitored, recorded and further verified under the existing management practice of the company. Thus, the project and the proponent ensure good credentials under ESG.

A.2 Do no harm or Impact test of the project activity>>

There was no harm identified form the project and hence no mitigations measures are applicable.

Rational: as per 'Central Pollution Control Board (Ministry of Environment & Forests, Govt. of India)', final document on revised classification of Industrial Sectors under Red, Orange, Green and White Categories (07/03/2016), it has been declared that wind project activity falls under the "White category". White Category projects/industries do not require any Environmental Clearance such as 'Consent to Operate' from PCB as such project does not lead to any negative environmental impacts. Additionally, as per Indian Regulation, Environmental and Social Impact Assessment is not required for Wind Projects.

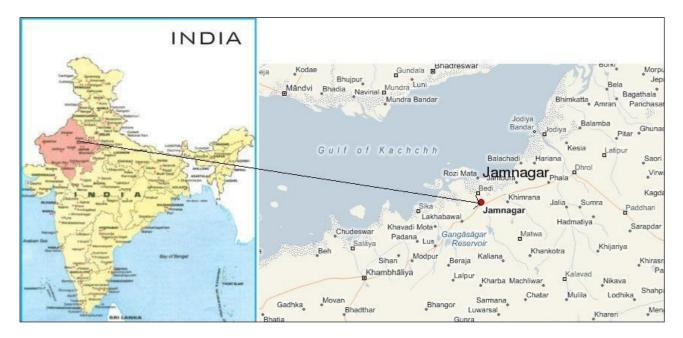
Nevertheless, stakeholders' consultation meeting was conducted on 29th January, 2013 at Nana Khabda, Taluka-Lalpur, district Jamnagar of Gujarat, India by the PP to understand, discuss, record all possible concerns related environment and socio-economic aspects of the project so that as per requirements mitigation measures can be taken. Along with personal invitation, public notices were placed in local newspapers to invite people for the consultation meeting with the agenda of inviting public comments on the project activity. The feedback and inputs received from stakeholders confirm that no negative impact is foreseen by the stakeholders.

Additionally, there are social, environmental, economic and technological benefits which contribute to sustainable development. The key details have been discussed in the previous section.

A.3. Location of project activity >>

The project location is situated at village-Nana Khabda, Taluka-Lalpur of Jamnagar district in the state of Gujarat. The nearest railway station is in Jamnagar town and nearest airport is in Ahmadabad. Project site is well connected by district and village roads to the nearest town. The geographic co-ordinate of the project locations is provided below.

The representative location map is included below:



(Courtesy: google map and images)

A.4. Technologies/measures>>

The project activity involves 2 numbers wind turbine generators (WTGs) of Enercon make (800 KW, E-53) with internal electrical lines connecting the project activity with local evacuation facility. The WTGs generate 3-phase power at 400V, which can further be stepped up to 33 KV. The project activity can operate in the frequency range of 47.5–51.5 Hz and in the voltage range of 400 V \pm 12.5%. The average life time of the WTGs is around 20 years as per the equipment supplier specification. The other salient features of the technology are:

Turbine model	Enercon (E- 53)
Rated power	800 KW
Rotor diameter	52.9 m
Hub height	93 m
Turbine Type	Direct driven, horizontal axis wind turbine with variable rotor speed
Power regulation	Independent pitch system for each blade
Cut in wind speed	2.5 m/s
Rated wind speed	12 m/s
Cutout Wind speed	28-34 m/s
Extreme Wind Speed	59.5 m/s
Rated rotational speed	29 rpm
Operating range rot. speed	12-29 rpm
Orientation	Upwind
No of Blades	3
Blade Material	Fiber Glass Epoxy reinforced
Gear box type	Gear less
Generator type	Synchronous generator
Braking	Aerodynamic
Output Voltage	400 V
Yaw System	Active yawing with 4 electric yaw drives with brake motor
Tower	92 m (concrete)

The wind turbine has already been commissioned by GEDA on 25/07/2012.

In the absence of the project activity the equivalent amount of electricity imported from NEWNE grid would have been generated from the NEWNE grid, which is predominantly based on fossil fuels¹, hence baseline scenario of the project activity is the grid-based electricity system, which is also the pre-project scenario as discussed in the previous section.

¹ http://www.cea.nic.in/executive_summary.html

A.5. Parties and project participants >>

Party (Host)	Participants
India	Creduce Technologies Private Limited (Representator)
	Contact person: Shailendra Singh Rao Mobile: +91 9016850742, 9601378723 Address: 2-O-13,14 Housing Board Colony, Banswara, Rajasthan - 327001, India
	Shabnam Petrofils Pvt. Ltd. (Developer) Address: 412, Jolly Plaza, Opp. Athwagate Police Chowkey, Surat, Gujarat – 395001, India

A.6. Baseline Emissions>>

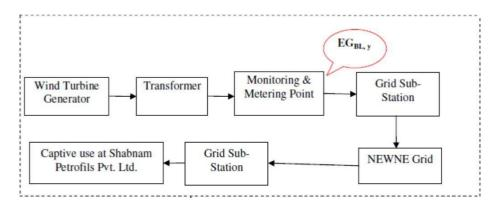
The baseline scenario identified at the PCN stage of the project activity is:

• Grid

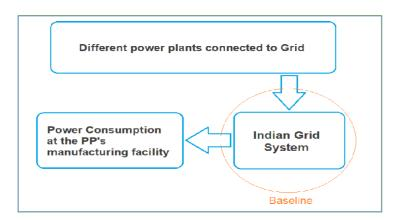
In the absence of the project activity, the equivalent amount of electricity would have been imported from the regional grid (which is connected to the unified Indian Grid system (NEWNE Grid)), which is carbon intensive due to predominantly sourced from fossil fuel-based power plants. Hence, baseline scenario of the project activity is the grid-based electricity system, which is also the preproject scenario.

Schematic diagram showing the baseline scenario:

Project Scenario:



Baseline Scenario:



A.7. Debundling>>

This project activity is not a debundled component of a larger project activity.

SECTION B. Application of methodologies and standardized baselines

B.1. References to methodologies and standardized baselines >>

SECTORAL SCOPE:

01, Energy industries (Renewable/Non-renewable sources)

TYPE:

I - Renewable Energy Projects

CATEGORY:

AMS. I.D. (Title: "Grid connected renewable electricity generation", version 18)

B.2. Applicability of methodologies and standardized baselines >>

The project activity involves generation of grid connected electricity from the construction and operation of a new wind power-based power project for captive consumption of the power at the PP's facility. The project activity has installed capacity of 1.60 MW which will qualify for a small-scale project activity under Type-I of the Small-Scale methodology. The project status is corresponding to the methodology AMS-I.D., version 18 and applicability of methodology is discussed below:

	Applicability Criterion	Project Case
1.	This methodology comprises renewable energy	The project activity is a 1.6 MW Wind
	generation units, such as photovoltaic, hydro,	based power generation project that
	tidal/wave, wind, geothermal and renewable	generates and wheels (supply) renewable
	biomass:	electricity through NEWNE grid
		(currently identified as Unified Indian
	(a) Supplying electricity to a national or a	grid system) to its manufacturing unit for
	regional grid; or	captive consumption as per wheeling
	(b) Supplying electricity to an identified	agreement signed between GETCO and
	consumer facility via national/regional grid	PP. Hence, the project activity meets the
	through a contractual arrangement such as	given applicability criterion as well as
	wheeling.	satisfies the applicability illustration
		mentioned in AMS-I.D. version 18.
2.	This methodology is applicable to project	The project activity is installation of new
	activities that:	WTG's. PP doesn't have any WTG at the
	(a) Install a new power plant at a site where there	project site prior to the implementation of
	was no renewable energy power plant	the project activity.
	operating prior to the implementation of the	
	project activity (Greenfield plant);	The option (a) of applicability criteria 2 is
	(b) Involve a capacity addition in (an) existing	applicable as project is a Greenfield plant
	plant(s);	/ Unit. Hence the project activity meets
	(c) Involve a retrofit of (an) existing plant(s); or	the given applicability criterion.
	(d) Involve a replacement of (an) existing	
	plant(s).	

4.	Hydro power plants with reservoirs that satisfy at least one of the following conditions are eligible to apply this methodology: (a) The project activity is implemented in existing reservoir, with no change in the volume of the reservoir; or (b) The project activity is implemented in existing reservoir, where the volume of the reservoir(s) is increased and the power density as per definitions given in the project emissions section, is greater than 4 W/m ² . (c) The project activity results in new reservoirs and the power density of the power plant, as per definitions given in the project emissions section, is greater than 4 W/m2 If the new unit has both renewable and nonrenewable components (e.g., a wind/diesel unit), the eligibility limit of 15 MW for a small-scale CDM project activity applies only to the renewable component. If the new unit co-fires fossil fuel, the capacity of the entire unit shall not exceed the limit of 15 MW.	The project activity is a wind power plant. Hence, not applicable The project activity is only 1.60 MW Wind based renewable electricity generation project. It does not include any non-renewable unit and cofiring system.
	Combined heat and power (co-generation) systems are not eligible under this category	The project activity does not involve combined heat and power generation system as it is only a wind power project.
6.	In the case of project activities that involve the capacity addition of renewable energy generation units at an existing renewable power generation facility, the added capacity of the units added by the project should be lower than 15 MW and should be physically distinct from the existing units.	It is a Greenfield project and not the extension of an existing renewable energy facility.
7.	In the case of retrofit or replacement, to qualify as a small-scale project, the total output of the retrofitted or replacement power plant/unit shall not exceed the limit of 15 MW.	The project activity is not the retrofitting or replacement of an existing facility for renewable energy generation. Hence, this criterion in not applicable.

B.3. Applicability of double counting emission reductions >>

There is no double accounting of emission reductions in the project activity due to the following reasons:

- Project is uniquely identifiable based on its location coordinates,
- Project has dedicated commissioning certificate and connection point,
- Project is associated with energy meters which are dedicated to the consumption point for project developer

B.4. Project boundary, sources and greenhouse gases(GHGs)>>

As per applicable methodology AMS-I.D. Version 18, "The spatial extent of the project boundary includes the project power plant and all power plants connected physically to the electricity system that the project power plant is connected to."

Thus, the project boundary includes the Wind Turbine Generators (WTGs) and the Indian grid system.

Source		Gas	Included?	Justification/Explanation
3 aseline	Grid	CO ₂	Yes	Main emission source
	connected	CH ₄	No	Minor emission source
	electricity	N ₂ O	No	Minor emission source
	generation	Other	No	No other GHG emissions were emitted from the project
	Greenfield	CO ₂	No	No CO ₂ emissions are emitted from the project
Project	Wind Power	CH ₄	No	Project activity does not emit CH ₄
	Project	N ₂ O	No	Project activity does not emit N ₂ O
	Activity	Other	No	No other emissions are emitted from the project

B.5. Establishment and description of baseline scenario >>

This section provides details of emission displacement rates/coefficients/factors established by the applicable methodology selected for the project.

As per para 10 of the approved consolidated methodology AMS-I.D. Version 18, if the project activity is the installation of a new grid-connected renewable power plant/unit, the baseline scenario is the following:

"The baseline scenario is that the electricity delivered to the grid by the project activity would have otherwise been generated by the operation of grid-connected power plants and by the addition of new generation sources into the grid".

The project activity involves setting up of a new wind power plant to harness the green power from wind energy and to use for captive purpose via grid interface through wheeling arrangement. In the absence of the project activity, the equivalent amount of power would have been supplied by the Indian grid, which is fed mainly by fossil fuel fired plants. The power produced at grid from the other conventional sources which are predominantly fossil fuel based. Hence, the baseline for the project activity is the equivalent amount of power produced at the Indian grid.

A "grid emission factor" refers to a CO₂ emission factor (tCO₂/MWh) which will be associated with each unit of electricity provided by an electricity system. The UCR recommends an emission factor of 0.9 tCO₂/MWh for the 2014- 2020 years as a fairly conservative estimate for Indian projects not previously verified under any GHG program. Hence, the same emission factor has been considered to calculate the emission reduction under conservative approach.

Net GHG Emission Reductions and Removals

Thus, $ER_v = BE_v - PE_v - LE_v$

Where:

 ER_y = Emission reductions in year y (tCO₂/y)

 BE_v = Baseline Emissions in year y (t CO_2/y)

 PE_v = Project emissions in year y (tCO₂/y)

 LE_v = Leakage emissions in year y (tCO₂/y)

Baseline Emissions

Baseline emissions include only CO₂ emissions from electricity generation in power plants that are displaced due to the project activity. The methodology assumes that all project electricity generation above baseline levels would have been generated by existing grid-connected power plants and the addition of new grid-connected power plants.

The baseline emissions are to be calculated as follows:

$$BE_y = EG_{PJ,y} \times EF_{grid,y}$$

Where:

BE_y	=	Baseline emissions in year y (t CO ₂)
$EG_{PJ,y}$	=	Quantity of net electricity generation that is produced and fed into the grid as a
		result of the implementation of the CDM project activity in year y (MWh)
$EF_{grid,y}$	=	UCR recommended emission factor of 0.9 tCO ₂ /MWh has been considered.
		(Reference: General Project Eligibility Criteria and Guidance, UCR Standard,
		page 4)

Project Emissions

As per AMS-I.D. version-17, only emission associated with the fossil fuel combustion, emission from operation of geo-thermal power plants due to release of non-condensable gases, emission from water reservoir of Hydro should be accounted for the project emission. Since the project activity is a wind power project, project emission for renewable energy plant is nil.

Thus, PEy = 0.

Leakage

As per paragraph 22 of AMS-I.D. version-17, 'If the energy generating equipment is transferred from another activity, leakage is to be considered.' In the project activity, there is no transfer of energy generating equipment and therefore the leakage from the project activity is considered as zero.

Hence, LEy = 0

The actual emission reduction achieved during the first CoU period shall be submitted as a part of first monitoring and verification. However, for the purpose of an ex-ante estimation, following calculation has been submitted:

Estimated annual baseline emission reductions (BEy)

- = 3,299 MWh/year *0.9 tCO2/MWh
- = 2,969 tCO2/year (i.e., 2,969 CoUs/year)

B.6. Prior History>>

The project activity is a small scale wind project, following are the key details under the prior history of the project:

(a) The project activity was applied under Clean Development Mechanism (CDM) of UNFCCC to consider generation or issuance of carbon credits under the project ID and title "Project: 9453 - Small Scale Wind Energy project in India by Shabnam Petrofils Pvt. Ltd" and got registered on 02 November 2013. Credit issuance will be taken for the period of 04/11/2013 to 31/12/2020 from CDM registry. Hence the monitoring period for this project will begin from 01/01/2021 onwards for the case of UCR Issuance. This will avoid any occurrence of double counting of emission reductions.

B.7. Changes to start date of crediting period >>

The start date of crediting under UCR is considered as 01/01/2021.

B.8. Permanent changes from PCN monitoring plan, applied methodology or applied standardized baseline >>

Not applicable.

B.9. Monitoring period number and duration>>

First Monitoring Period: 01 year 01/01/2021 to 31/12/2021 (inclusive of both dates)

B.8. Monitoring plan>>

Data and Parameters available at validation (ex-ante values):

Data / Parameter	UCR recommended emission factor
Data unit	tCO ₂ /MWh
Description	A "grid emission factor" refers to a CO ₂ emission factor (tCO ₂ /MWh) which will be associated with each unit of electricity provided by an electricity system. The UCR recommends an emission factor of 0.9 tCO ₂ /MWh for the 2014- 2020 years as a fairly conservative estimate for Indian projects not previously verified under any GHG program. Hence, the same emission factor has been considered to calculate the emission reduction under conservative approach.
Source of data	https://a23e347601d72166dcd6- 16da518ed3035d35cf0439f1cdf449c9.ssl.cf2.rackcdn.com//Documents/ /UCRStandardNov2021updatedVer2_301121081557551620.pdf
Value applied	0.9
Measurement methods and procedures	-
Monitoring frequency	Ex-ante fixed parameter
Purpose of Data	For the calculation of Emission Factor of the grid
Additional Comment	The combined margin emission factor as per CEA database (current version 16, Year 2021) results into higher emission factor. Hence for 2021 vintage UCR default emission factor remains conservative.

Data and Parameters to be monitored (ex-post monitoring values):

Data / Parameter	EG _{BL, y}
Data unit	MWh / year
Description	Net electricity supplied to the grid by the project activity
Source of data	GEDA Share certificate issued by GETCO (Gujarat Energy Transmission Corporation Limited)
Measurement procedures (if any):	Continuous monitoring and monthly recordings take place. The net electricity supplied by the project activity is taken directly from the share certificate issued by GETCO on monthly basis and will be directly used to estimate the emission reduction. This can be further cross-checked with the invoice receipt. Measurement procedure: The WECs of a single customer (SPPL, in this case) are divided into clusters and each cluster has dedicated metering system. Different clusters are connected to different Vacuum Circuit Breaker (VCB) metering yards, which ultimately lead to the shared main GETCO meter (also known as revenue meter) at the substation at Lalpur (Dharampur), maintained by Enercon (India) Limited (EIL). Data monitoring takes place at the cluster metering points and GETCO main meter at the EIL substation. The net electricity supplied to the grid by

	the wind farm is calculated by GEDA on the basis of GETCO main meter reading (with accuracy class 0.2s) and the meter readings taken
	at individual cluster meters after adjusting transmission loss. For
	adjustment of transmission loss, the electricity metered at the GETCO
	meter is proportionally divided among the customers connected to the
	same revenue meter on the basis of the pro-rata readings taken at the
	cluster meters metering point. This is done by GEDA. The meter reading at GETCO main meter at EIL substation is taken jointly by the
	representatives of Enercon and GEDA/GETCO in the form of Joint
	Meter Reading (JMR). The net electricity generated by the project
	activity is taken directly from the share certificate issued by GETCO
	on monthly basis. Net electricity supplied to the grid can be cross
	checked from the invoices raised by the PP.
Measurement Frequency:	Monthly
Value applied:	3,299
QA/QC procedures	Calibration of the GETCO Main meters will be carried out once in five
applied:	years as per National Standards (as per the provision of CEA, India)
	and faulty meters will be duly replaced immediately as per the
	provision of power purchase agreement.
	The net amount of electricity exported to the grid as per Share
	certificate issued by GETCO can be cross verified by the monthly bills.
Purpose of data:	The Data/Parameter is required to calculate the baseline emission.
Any comment:	All the data will be archived till a period of two years from the end of
	the crediting period.
	Since the renewable power generated from the project is used for
	captive consumption via wheeling, hence during the monitoring and
	verification the provision of the wheeling agreement may be referred.